Quest Journals Journal of Research in Environmental and Earth Sciences Volume 9 ~ Issue 4 (2023) pp: 145-155 ISSN(Online) :2348-2532 www.questjournals.org

**Research Paper** 



# Impact of Oil Spill on Edaphic Variables Near A Flow Station In Odagwa Etche, Rivers State.

Engr. Michael Igara Nmecha

Email: michael.nmecha@futo.edu.ng, igarapuzo@yahoo.co.uk Department: Environment Management

# Paul C. Njoku

Department: Environmental Management

# Ekweogu Chinonye Victoria

Email: Chinonye.ekweogu@futo.edu.ng, <u>chinonyeekweogu@gmail.com</u> DEPT: ENVIRONMENTAL MANAGEMENT

# Esomonu Iheanyichukwu

Email: esomonui@yahoo.com, Iheanyichukwu.esomomu@futo.edu.ng Dept: Environmental Management

## ABSTRACT

Oil spill pollutes not only the river but the environment including the soil, through sabotage; inadequate of nonfunctional production equipment and total corrosion of pipes and tanks. The current study investigated the presence and levels of total petroleum hydrocarbon contents (THC) on edaphic variables in an oil spill impacted area near a flow station in Odagwa Etche, Rivers State, Nigeria. Soil samples were collected with stainless hand auger from 0-15cm and 15-30cm stored in sterile aluminum foils and polythene bags from the five sampling points IMRC, IMR1, IMR2, IMR3 and IMR4. In which the unpolluted (control) was taken 3km away from spill site against the direction of flow of drainage. Descriptive statistics, Variation plots, Single factor ANOVA, means plots and Pearson correlation were used to analyze data. Total petroleum hydrocarbon content, pH, Electrical conductivity, Carbon/Nitrogen ratio, Average phosphorus and potassium ranged as follows: 17.20-8051.40 (2435.81 ± 924.50) mg/kg ,4.60-6.40 (5.52 ± 0.17), 28.00-78.00 (45.20 ± 5.52)  $\mu$ S/cm, 14.00-92.50 (47.09 ± 8.60),9.00-40.20 (24.72 ± 3.98) $\mu$ g/g and 55.00-90.00 (68.56 ± 3.14)mg/kg respectively, whereas Organic carbon 0.70-5.16 (2.65 ±

0.48) %, Total Nitrogen 0.04-0.08 (0.06  $\pm$  0.004)%, Sulphate 2.70-7.30 (4.80  $\pm$ 

0.44)µg/g, Sodium (Na<sup>+</sup>)0.20-2.40 (0.78 ± 0.19)mg/kg, Calcium (Ca<sup>2+</sup>) 0.602.00 (1.30 ± 0.15)mg/kg, and Magnesium (Mg<sup>2+</sup>) 0.60-2.00 (1.30 ± 0.15)mg/kg. THC correlated with organic carbon (r=0.750) and carbon/nitrogen ratio (r=0.641). The THC in impacted soil contributed significant difference (Sig.F=0.000) in edaphic variables across the sampling points at P<0.05. The textural classification of the soil revealed that sand dominated the soil profile 46.00-76.00 (59.20 ± 3.31) % and this could predispose the groundwater aquifer to pollution from surface point source. Government and oil companies should fund adequate projects that would ensure the reclamation of hydrocarbon polluted Agricultural lands, to educate individuals, cooperate bodies etc on how to use their natural resources efficiently.

Keywords: Oilspill, Total Petroleum Hydrocarbon Content, Etche, Imo River, Edaphic variables.

*Received 12 Apr., 2023; Revised 25 Apr., 2023; Accepted 27 Apr., 2023* © *The author(s) 2023. Published with open access at www.questjournals.org* 

# INTRODUCTION

I.

#### 1.1 BACKGROUND OF STUDY

The thesis deals with the impact of oil spill on edaphic variables of soils in Imo River flow station that is in this context the oil spill pollutes not only the river but the environment including the soil. By this pollution is the introduction of harmful substances or products (contaminants) into the normal environment that causes adverse change. Pollution can take the form of energy or chemical substance such as noise, heat or light. Forms of pollution

The major forms are.

Air pollution includes the release of particulates and chemical into the atmosphere. Such as carbon monoxide sulfur dioxide, chlorofluorocarbons

(CFC) and nitrogen oxides produced by industry and motor vehicles. Photochemical ozone and among are created as nitrogen oxides and

hydrocarbons react to sunlight.

Noise pollution which includes roadway noise, aircraft noise, industrial noise as well as high-intensity sonar.

Soil contamination which occurs when chemical is released by spill or underground leakage. The most significant soil contaminations are hydrocarbon, heavy metals, MTBE herbicides, Pesticides and chlorinated hydrocarbons Radioactive contamination which resulted from the 20<sup>th</sup> century activities in atomic physics such as nuclear power generation and nuclear weapon research manufacture and deployment.

Water pollution by the discharge of wastewater from commercial and industrial waste into surface waters discharges of untreated domestic sewage, and chemical contaminants such as chlorine from treated sewage release of waste and contaminants into surface runoff flowing to surface water.

Oil spill is the release of a liquid petroleum hydrocarbon into the environment especially marine areas due to human activity and in form of pollution. The term is usually applied to flow station (or marine) oil spill where oil is released into ocean coastal waters, but spills may also occur on land (environment).

Oil spills may be due to releases of crude oil from tankers offshore platforms, drilling of wells as well as spills of refined petroleum products as such as gasoline, diesel and their by-product, heavier fuels used by large ships such as bunker fuel or the spill of any oily refuse or waste oil in the environment. Many flow stations in oil –producing communities in Nigeria especially Etche Rivers State in the Niger delta have been suffering from the aftereffects of oil spillage. The accidental discharge of petroleum product on soil or water surfaces is termed oil spill. Oil – spill pollution has been hazardous and problematic worldwide (Vincent, 1980). The Nigerian National Petroleum Corporation (NNPC) in 1986 reported that a total of about 5,000 barrel of crude oil was spilled from Nigerian Agip oil company (NAOC) pipeline near Oshika in rivers state in august 1983 (IPS, RUST,1986). Analysis of the oil sample from the affected environment showed that the organic content of the soil in polluted area was slightly higher and there was also slight increase in soil acidity. Recorded incidence of oil spill near a flow station show that a lot of problem have arisen because of it. A lot is being spent by affected countries in the cleaning of spills. United States of America for example spends millions of dollars in the control and cleaning of oil spills (API 1975) lives have been lost because of disease caused by oil spill issues in Nigeria have been very contentious with local communities in needed for the sources, extent, and responses to contamination in affected areas to be controlled.

Risk assessments have emerged because of worldwide interest in different aspects of hazards.

Asserts that involves the identification of hazards, estimating the threats may pose to humanity and the environment and the evaluation of such risk in a comparative perspective (Mitchell 1989).

Etche, an oil producing community in Rivers State has had several incidences of oil spill in the environment. Property worth of millions of naira has been lost because of these spillages.

Oil spill in the environment is a common event in Nigeria and occur due to several causes including.

i. Sabotage 28% and ii. Oil production operation (21%) of the spills being accounted for by inadequate of non – functional production equipment.

iii. The largest contribution to the oil spill total corrosion of pipes and tanks, in the rupturing or leaking of production infrastructures that are describes as "very old and lack regular inspection and maintenance a reason that corrosion accounts for such a high percentage of oil spill is that as a results of the small size of the oil fields in the Niger Delta there is an extensive network of pipelines between the fields as well as numerous small network of flow lines the narrow diameter pipe that carry oil well heads to flow stations allowing many opportunities for leaks in on shore areas most pipelines and flow line are laid above ground.

Sabotage is performed primarily through what is known as "bunkering" whereby the saboteur attempts to tap the pipeline. In the process of extraction sometimes the pipeline is damaged or destroyed. Sabotage and theft through oil siphoning has become a major issue in the Niger River Delta States as well as contributing to further environmental degradation damaged lines may go unnoticed for days and repair of the damage pipe takes even longer oil siphoning has become big business, with the stolen oil quickly making its way into the black market.

While the popularity of selling stolen oil increase, the number of deaths is increasing December 2006 more than 200 people were killed in the Lagos region of Nigeria in an oil line explosion.

Nigerian regulation of the oil industry is weak and rarely enforced allowing in essence the industry to self regulate. Oil spillage has a major consequence and impact on the ecosystem into which it is released and may constitute ecocide. Immense tracts of the mangrove forest which are especially susceptible to oil have been destroyed. An estimated 5 to 10% of Nigerian mangrove ecosystems have been wipe out either by settlement or oil. The rainforest which previously occupied some 7,400km<sup>2</sup> of land has disappeared as well.

Spill in populated areas destroying crops and aquacultures through contamination of the groundwater and soils. The consumption of dissolved oxygen by bacteria feeding on the spilled hydrocarbons also contributes to the death of fish. In agricultural communities often a year's supply of food can be destroyed instantaneously.

## **1.2 STATEMENT OF THE PROBLEM**

The widespread incidences of oil spills caused by the corrosion of pipes, tanks leakages infrastructures decay and sabotage in Niger delta areas especially Etche in Rivers State result in many instances of soil and water contamination. The disposal of organic and inorganic wastes on agricultural soils, wastewaters and wastes from everyday operation at outlet has contributed to the pollution of water and soil.

In general, oil spills present problem that affects the economic activities, human health, conservation of natural resources, the ecology, and the aesthetic values of the areas.

#### **1.3 AIM AND OBJECTIVES**

The aim of this research is to determine the presence and levels of Total petroleum hydrocarbon content of soils in odagwa, Etche Rivers State considering the following objectives.

To determine total petroleum hydrocarbon (THC) contents in the soils of the study area.

To determine the other edaphic variables in the study area.

To determine the influence of crude oil on the edaphic variables.

To determine possible spatial variations in levels of the edaphic variables.

#### **1.4 JUSTIFICATION**

This study is timely because there is need for knowledge on the control of oil spills on soil or water and for a better understanding of the remedial measure that may be required after oil spillage.

#### **1.5 SCOPE AND DELIMITATION**

The study focused on the evaluation of the impact of oil spill on edaphic variables of soils in the Imo River flow station in Odagwa Etche, Rivers State. It was carried out in May 2012. In doing this, trace metals such as Ca<sup>2+</sup>, Na<sup>+</sup>, SO<sup>2-</sup><sub>4</sub>, Mg<sup>2+</sup>, K<sup>+</sup> as well as other physicochemical parameters such as pH, sulphate ions, phosphate ions, total nitrogen, organic carbon and Electrical conductivity were determined in soil samples collected on the spill site.

#### **1.6 SIGNIFICANCE OF STUDY**

The significance of this study cannot be over overemphasized, especially in the face of increasing industrialization and urbanization in the environment.

Consequently, results from this study could serve as;

A guide to highlight the hazards or dangers associated with oil spill on Agricultural soil.

A means to draw government's attention to enforce legislation on oil spill guidelines as regards the Shell Petroleum Development Company (SPDC) and other companies.

A medium to provide relevant data to the companies as a basis for advising their management to install an effective, functional, and efficient oil spill remedial method in preference to the current management method used.

A medium to suggest a good way of protecting oil pipelines which could serve as a reference in improving the economy of the country.

A means to provide necessary information to government health workers in a bid to policing a sound and healthier environment for the people of Etche and the State in general.

## II. LIMITATION OF STUDY

The major limitations of this study: To have direct access to the spill point Cost of laboratory analysis Interacting with the local community dwellers Transportation cost

# III. MATERIALS AND METHODS

#### 3.1 DESCRIPTION OF STUDY AREA

The Imo River flow station in odagwa, Etche Local Government Area is located at the North-Eastern part of Rivers State, Nigeria lies within the coordinates shown in (fig.3.3). Etche is bounded in the North by Imo State, eastwards by the Imo River, then Omuma L.G.A while Obio-Akpor and Oyigbo in the south, Ikwere L.G.A is found at the westward.

#### 3.1.1 GEOLOGY

Geographically, the study area falls under the alluvium type of soil that is a mixture of silt and sands that belong to the quaternary period.

#### 3.1.2 CLIMATE

The area features a tropical continental and the tropical maritime air mass. The general rainfall distribution pattern in Etche area exhibits the double maxima phenomenon with the two peaks occurring in June/July and September/October.

Annual mean rainfall of the area is about 3450mm with temperature ranging between 25.4°C-29.6°C. the temperature range modifies the study area with the rainforest vegetative cover predominating (Nwaogu, 2001).

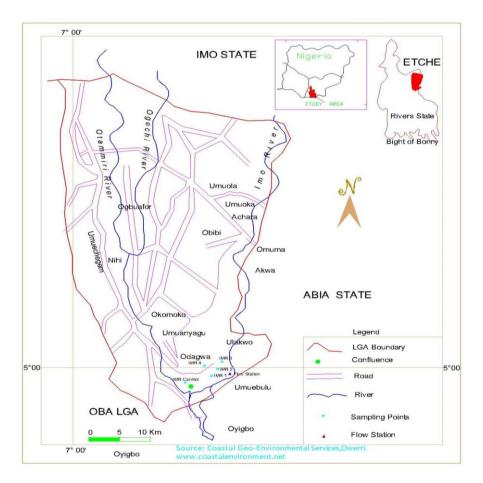


Fig 3.3: Map showing Odagwa Etche Rivers State

#### 3.4 STATISTICAL ANALYSIS

The descriptive statistics was used to present mean, standard error, minimum and maximum values as well as range of data. The Pearson correlation was used to explore the influence of THC on edaphic variables of impacted soils. The one-way analysis variance (ANOVA) was used to test homogeneity in mean variance of edaphic variables while the post hoc means plot were used to detect structure of group means. Variations plots were used to illusidate spatial variation.

# IV. RESULTS

## 4.1 LEVELS OF EDAPHIC VARIABLES

The levels of edaphic variables in the impacted soil in the Imo River flow station are shown in Appendix 1. The levels of Electrical Conductivity (EC)

(Range=50.00µS/cm), Total Petroleum Hydrocarbons (THC)

(Range=8034.20mg/kg) and Carbon-Nitrogen Ratio (Range=78.50) had very wide variations.pH, EC and THC varied from 4.60-6.40 ( $5.52 \pm 0.17$ ), 28.00-78.00

 $(45.20 \pm 5.52) \ \mu$ S/cm and 17.20-8051.40 (2435.81 ± 924.50) mg/kg respectively (Table 4.1). Organic C,Total N,C/N ratios and Average P varied as follows; 0.705.16 (2.65 ± 0.48) %,0.04-0.08 (0.06 ± 0.004)%,14.00-92.50 (47.09 ± 8.60) and 9.00-40.20 (24.72 ± 3.98) \mug/g respectively. Sulphate, K<sup>+</sup>,Na<sup>+</sup>,Ca<sup>2+</sup> and Mg<sup>2+</sup> varied as follows:2.70-7.30 (4.80 ± 0.44) \mug/g,55.00-90.00 (68.56 ±

14)mg/kg,0.20-2.40 ( $0.78 \pm 0.19$ )mg/kg,0.60-2.00 ( $1.30 \pm 0.15$ )mg/kg, 0.60-2.00 ( $1.30 \pm 0.15$ )mg/kg,respectively. Sand, Silt and clay compositions varied as follows: 46.00-76.00 ( $59.20 \pm 3.31$ ) %, 4.00-27.00 ( $15.80 \pm 2.68$ ) % and 16.00-

 $46.00 (25.00 \pm 2.52)$  % respectively.

Table 4.1. Edaphic Variables of Soils Impacted by Oil spill in the Imo River Flow station. Rivers State.
May 2012.

			1		1		1		-							
Sampling	Depth	pН	EC	THC	(%)		C/N	Av. P	$SO_4^{2-}$	$K^+$	$Na^+$				(%)	
Points	(cm)		(µS/cm)	(mg/kg)			ratio					Ca:2+	$Mg^{2+}$			
					Org	Total		(µg/g) (1			mg/kg)			Sand	Silt	Clay
IMR1	0-15	4.6	68	6449.50	5.16	0.08	64.5	40.2	4.1	90.0	2.4	0.8	1.9	50	25	25
	15-30	5.0	40	4672.40	3.70	0.04	92.5	28.6	2.7	71.5	0.5	0.6	1.1	46	27	27
IMR2	0-15	5.1	33	1045.80	3.80	0.06	63.3	40.0	5.1	77. 5	0.5	1.5	3.5	76	8	16
	15-30	5.4	28	858.20	3.40	0.05	68.0	38.0	4.5	68.0	0.5	0.8	2.1	68	10	22
IMR3	0-15	5.7	38	584.50	1.06	0.07	15.1	22.2	6.5	62.5	0.2	1.5	2.0	67	12	21
	15-30	5.9	31	255.90	1.63	0.05	32.6	9.0	5.0	60.2	0.8	1.2	1.9	60	16	24
IMR4	0-15	5.7	39	8051.40	3.90	0.06	65.0	31.5	4.0	68.9	0.6	1.6	1.8	55	20	25
	15-30	5.3	35	2400.80	1.90	0.05	38.0	16.2	3.3	55.0	0.6	1.2	2.2	50	4	46
IMR C	0-15	6.4	78	22.40	1.25	0.07	17.9	11.0	7.3	70.3	0.9	2.0	2.8	70	9	21
	15-30	6.1	62	17.20	0.70	0.05	14.0	10.5	5.5	61.7	0.8	1.8	L5	50	27	23

Coordinates of Imo River 1 Flow station: Easting 05° 24.401', Northing 10° 83.75'

#### 4.3 SPATIAL VARIATIONS IN LEVELS OF EDAPHIC VARIABLES

Spatial variations were observed in the levels of edaphic variables measured across the sampling locations and depths. At 0-15cm depth, minimum levels pH (4.6), Organic Carbon (1.06%),  $SO_4^{2-}$  (4.00µg/g) and Mg<sup>2+</sup> (1.80mg/kg) where recorded in IMR 1, IMR 3, IMR 4 and IMR 4 respectively (Fig 4.1). however, their respective maximum levels at the same depth (6.40, 5.16%, 7.3µg/g and 3.5mg/kg) were recorded in IMR control, IMR 1, IMR 1, IMR control and IMR 2 respectively. At 16-30cm depth, minimum levels pH(5.00), organic carbon

(0.70%), SO<sub>4</sub><sup>2-</sup>  $(2.70\mu g/g)$  and Mg<sup>2+</sup> (1.10Mg/kg) were recorded in IMR 1,IMR C,IMR and IMR 1 respectively (fig 4.1). However, their respective maximum levels at the same depth (6.10, 3.70%,5.50 $\mu$ g/g and 2.2 Mg/kg) were recorded in IMR C, IMR 1, IMR C and IMR 4 respectively. At 0-15cm depth, minimum levels

EC (33.00 $\mu$ S/cm), C/N ratio (15.1 $\mu$ g/g), Average P (11.00 $\mu$ g/g) and K<sup>+</sup> (62.5Mg/kg) were recorded in IMR 2, IMR 3, IMR C and IMR 3 respectively (Fig

2). However, their respective maximum levels at the same depth ( $78.00\mu$ S/cm,  $65.00\mu$ g/g and 90mg/kg) were recorded in IMR C, IMR 4, IMR 4 and IMR 1 respectively. At 16-30cm depth, minimum levels EC ( $28.00\mu$ S/cm),C/N ratio

 $(14.00\mu g/g)$ , Average P (9.00 $\mu$ g/g) and K<sup>+</sup> (55.00mg/kg) were recorded in IMR 2,IMR C,IMR 3 and IMR 4 respectively (fig 4.2). Their respective maximum levels at the same depth (62.00 $\mu$ S/cm, 92.50 $\mu$ g/g and 71.50mg/kg) were recorded in IMR C, IMR 1, IMR 2 and IMR 1 respectively. At 0-15cm depth, minimum levels Na<sup>+</sup> (0.20mg/kg), Ca<sup>+</sup> (0.80mg/kg) and Total N (0.06 and 0.06)% were recorded in IMR 3,IMR 1 and IMR 2,4 respectively (Fig 4.3).however their maximum levels at the same depth (2.40mg/kg,2.00mg/kg and 0.08%) were recorded in IMR 1,IMR C and IMR 1 respectively. At 16-30cm depth, minimum levels Na<sup>+</sup> (0.50,0.50)Mg/kg, Ca<sup>2+</sup> (0.6mg/kg) and Total N (0.04%) were recorded in IMR (1,2),IMR 1 and IMR 1 respectively (Fig 4.3).

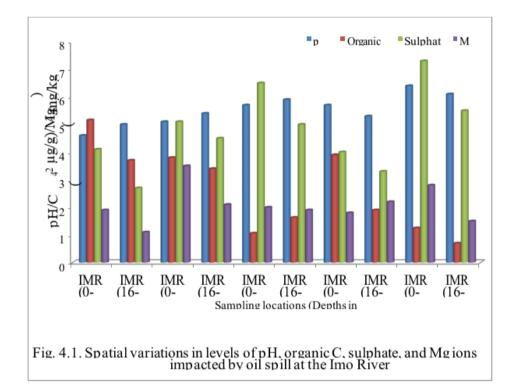
Corresponding author: Engr. Michael Igara Nmecha

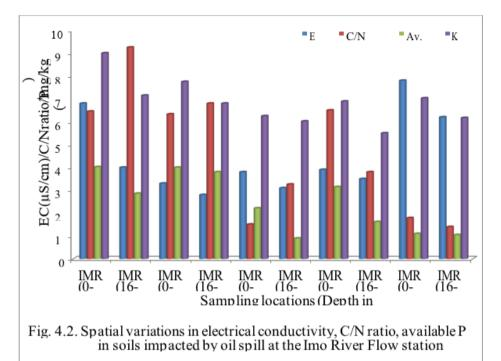
however, their respective maximum levels at the same depth ((0.80,0.80mg/kg),1.80mg/kg and (0.50,0.50,0.50%)) were recorded in IMR (3,C),IMR C and IMR (2,3,4,C) respectively. At 0-15cm depth, minimum levels Sand (50.00%),Silt (8.00%) and Clay (16.00%) were recorded in IMR 1,IMR 2 and IMR 2 respectively (Fig 4.4). furthermore, their respective maximum levels at the same depth (76.00,25.00 and

(25.00,25.00))% were recorded in IMR 2,IMR 1 and IMR (1,4) respectively. At 16-30cm depth, minimum levels Sand (46.00%),Silt (4.00%) and Clay (22.00%) were recorded in IMR 1,IMR 4 and IMR 2 respectively (Fig 4.3). however, their respective maximum levels at the same depth (68.00,(27.00,27.00) and 27.00)% were recorded in IMR 2,IMR (1,C) and IMR 1 respectively.

## 4.4. TEST OF HOMOGENEITY IN MEAN VARIANCE OF EDAPHIC VARIABLES

The test homogeneity in mean variance of levels of the edaphic variables across the sampling locations revealed significant difference (sig.f=0.0000) at P<0.05 (Appendix 2). A post-hoc ANOVA structure of group means revealed that at IMR 1 (Fig. 4.5), IMR 2 (Fig. 4.6), IMR 3 (Fig. 4.7) and IMR 4 (Fig. 4.8) the levels of Total Petroleum Hydrocarbons (THC) contributed the observed difference (22.40).





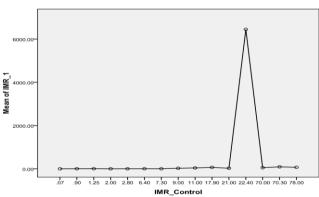


Fig.4.5. Means Plot in Levels of Edaphic Variables between the Control Location and IMR\_1

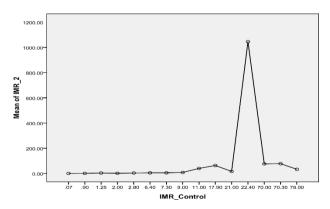


Fig. 4.6: Means Plot in Levels of Edaphic Variables between the Control Location and IMR  $_2$ 

# V. DISCUSSION, SUMMARY AND CONCLUSION

# 5.1 DISCUSSION

The Total petroleum hydrocarbons impacted important edaphic variables significantly especially the organic carbon and nitrogen ratio, their correlation is significant at p<0.05 and their values were 0.750 and 0.641 respectively (Table 4.2). The carbon: nitrogen ratio was observed to have been widened by the presence of crude

oil in soils (Amadi and Bari, 1992). The oil spill coming from the crude oil caused alteration of the physiochemical properties of the soil such as in Agriculture that is crude oil altered the physiochemical properties which are

termed edaphic variables in this study. The Mg<sup>2+,</sup> Ca<sup>2+</sup> and SO<sub>4</sub><sup>2-</sup> availability reduced and affected by oil spill in the polluted soils. Which also have been reported by Landon (1991). Total Nitrogen increased with crude oil pollution, signifying higher Total Nitrogen values and was noted that organic carbon positively correlated with Total Nitrogen Unamba (1982) found a positive correlationship between organic carbon and Total Nitrogen In soils. Available P. has been noted to be limiting in oil spill polluted soils (Ladousse and Trainer, 1991, Amadi and Bari, 1992, Amadi et al., 1993). Higher values of organic carbon in crude oil polluted soils have resulted from the increased hydrocarbon content of oil polluted soils and similar finding has been reported by Ogaji et al., (2005). In this study the contaminated soils has been shown to have adverse effect on physiochemical properties of the soil. Soil reaction otherwise known as soil pH determines the actual fate of many soil pollutants (Brady and Weil, 1999). The pH increased with the range of about 4.60-6.40 which is high shows that crude oil polluted soils affects soil effective cation exchange capacity, as effective cation exchange capacity increased with increased pH (Singer and Munns, 1999). Ogaji et al. (2005) also reported increase in soil pH with crude oil pollution. Considering the pH of the soil shows but in water and salt solution, the pH increases generally with crude oil pollution also similar situation was reported by Toogood et al., (1977), and they reported that crude oil tends to buffer the soil to a neutral pH (Ellis and Adams, 1961).the increase in pH with crude oil contributes to the higher nitrogen value obtained in contaminated soil and the relationship between soil pH and carbon: nitrogen ratio reported by Toth, (1978) to be a positive one.

#### 5.2 SUMMARY

The increase in pH affected the soils' ability to effect cation exchange capacity. The wide range variation between THC, organic carbon and carbon; Nitrogen ratio were recorded. Spatial variations in levels of edaphic variables were observed among the physiochemical properties measured across the sampling locations and depths were recorded. Homogeneity in mean variance of edaphic variables revealed significant difference at p<0.05.

#### 5.3 CONCLUSION

It was found that oil spill on soil in Imo flow station Odagwa Etche L.G.A affected the edaphic variables in the soil properties which is evident in the wide range of THC, carbon and nitrogen that was high enough not to support growth of Agricultural crops.

#### 5.3 RECOMMENDATION

i. Government and oil companies should fund adequate projects that would ensure the reclamation of hydrocarbon polluted Agricultural lands, to educate individuals, cooperate bodies etc on how to use their natural resources efficiently. ii. Government should create public awareness of environmental

implication of oil spill in the country.

The land use Decree of 1976 should be abrogated and replaced with a more equitable and less cynical legislation that recognizes land and natural resource ownership rights.

Special courts should be set up to adjudicate on environmental disputes in order to eliminate the observed negative and detrimental effects of oil spill pollution that is crude oil in the state should be minimized to acceptable minimum standard as it is practiced by the same multinational oil and gas companies in other parts of the world (Otton, Zielinski, Smith, Abbott and Keeland, 2005).

The regulatory agency (DPR) should ensure compliance of the specified standards by the oil companies.

#### REFERENCE

- Abbdel Sabour, M.F. and Mortvedt, J.J. (1998). Interactions in plants and Extractable Cd and Zn fractions in soil. Soil Sci., 145: 424-431.
- [2]. Abii, T.A and Nwosu, P.C. (2009). 'The effect of oil- spillage on the soil of Eleme in Rivers State of the Niger-Delta area of Nigeria'. Research Journal of Environment Sciences, 3(3): 316-320.Doi:10.3923/rjes.2009.319.320. URL:http//scialert.net/abstract/?doi=rjes. 2009. 316. 320.
- [3]. Achuba, F.I. (2006). The effect of sub lethal concentrations of crude oil on the Growth and Metabolism of Cowpea (Vigua unguicalata) seedlings Environmentalist, 26:17-20.
- [4]. Adediran, G. and Oyindoye, J.A. (1990). Some heavy metal composition of some Nigeria soup condiments. Nig. Food J., 9: 13 14.
- [5]. Ademoroti, C.M.A (1996). Environmental Chemistry and Toxicology Listed. Foludex Press Ltd., Ibadan, Nigeria. p.215
- [6]. Agarwal, S.K. (2009). Heavy Metal Pollution Volume 4 of Pollution Management.
- [7]. Agbaire, P.O and Esiefarienth, E. (2009). Air pollution tolerance indices of some plants Around Otorogun Gas Plant in Delta State, Nigeria J. Appl. Sci Environment Management, 13(1) 11-14.
- [8]. Agbo, S. (1997). Vehicular emission and lead poisoning in Nigeria. A Seminar Organized by Friends of the Environment.
- [9]. Agbogidi, O.M., Eruotor, P.G and Akparobi, S.O. (2006). Effect of soil contaminated with crude oil on the germinated of Maize (zea may L.) Nig Jnr. of Sci and Env, 5: 1-10.
- [10]. Agbogidi, O.M., Akparobi, S.O. and Eruotor, P.G. (2006). Yields of maize (zeamays L) as effected by crude oil contaminated soil. Am J. Plant physiol., 1:193-198
- [11]. Akan, J.C., Abdurrahman, F.I., Ogugbuaja, V.O. and Ayodele, J.T. (2009). Heavy Metals and Anion Levels In Some Samples Of Vegetables Grown Within

- [12]. The Vicinity Of Challava Industrial Area, Kano State, Nigeria. American Journal of Applied Sciences: 6 (3): 534 - 542.
- Amadi, A. and Bari, Y.U.(1992). Use Of Poultry Manure For The Amendment Of Oil Polluted Soils In Relation To Growth Of Maize [13]. Environ Int., 18: 521527 (7 pages).
- [14]. American petroleum institute (API) (1975). The influence of Microrganism in the quality of Petroleum Products, API, USA.
- [15]. American Public Health Association (APHA) (1998). Standard methods for the examination of Water and waste water. 20th ed. APHA/AWWA/WEF, Washington.
- [16]. Anca-Lulia, S. (1999). Analytical studies in the pollution of Arges River. Critical Reviews in Analytical chemistry, 29 (3) PP. 243-274
- [17]. Aremu, M.O., Atolaiye, B.O. and Labaran, L. (2010). Environmental Implication of Metal Concentrations in Soil, Plant Foods and Pond in Area Around the Derelict Udege Mines of Nasarawa State, Nigeria.
- Arnesen, A.K.M, Singh, B.R. (1998). Plant uptake and DTPA-extractability of Cd, Cu, Ni and Zn in a Norwengian alum shale soil [18]. as affected by previous addition of dairy and pig manures and peat. Can J soil Sci., 78(3): 531539.
- [19]. Arun, K.S., Carlos Cervantes, Herminia loza- Tavera and Avudainayagamd,S (2005). Chromium Toxicity in Plants. Environ. Inter., 31739-753.
- Bahemuka, T.E, Mubofu, E.B.(1999). Heavy metals in edible green vegetables grown along the sites of the Sinza and Msimbazi [20]. Rivers in Dares Salaam, Tanzania. Food chem., 66(1): 63-66. doi: 10: 1016/SO308-8146 (98) 00213-1.
- Baker, D.E. Copper. In: Alloway, B.J.(1990). editor, Heavy Metals In Soils. New York. John wiley & sons; PP.151-196. [21].
- Barone, A., Ebesh, O., Hsrper, R.G., Waphir, R.A. (1998). Placental All Copper Transport In Rats Effects Of Elevated Dietary Zinc [22]. Of Fetal Copper Iron And Metallothionen Nutr., 128 (6): 1037-1041 (Pubmed).
- [23]. Bilos, C., Colombo, J.C., Skorupka, C.N. and Rodriguez Presa M.J. (2001). Source, distribution and variability of airborne trace metals in la.plata city area Argentina. Environ Pollut., 111 (1):149-158.doi: 10.1016/SO269-7491
- [24]. (99) 00328-0[25]. Brady, N.C., Weil, R.R. (1999). The Nature and Properties of Soil 12th Ed Prentice-Hall Inc. New Jersey 07458.
- Bremner, J.M. (1965). Total Nitrogen and Inorganic Forms of Nitrogen. In: [26].
- [27]. Methods of soil analysis. (Ed.): C.A. Black vol.2.soc.Agron.Madison. Wisconsin, pp. 1149-1237.
- Cajuste, L.J, Cruz-Diaz, J. and Garcia-Osorio, C. (2000). Extraction of heavy metals from contaminated soils.I. sequential extraction [28]. in suface soils and their relationships to DTPA extractable metals and metal plant uptake. J Environ Sci. Health, A35:1141-1152.
- Cambra, K., Martinez T., Urzelai A., and Alonso E. (1999). Risk analysis of a farm area near a lead and cadmium contaminated [29]. industrial site J. soil contain, 8(5):527-540.doi:10.1080/10588339991339450.
- [30]. Carter, D.E and Fernando, (1979). Chem. Toxicol .J. Chem. Edu, 56: 491-498.
- Chinensis and Raphanus stativus growing in acid and neutral conditions. Environ Toxicol. 2005; 20(2): 179-187. doi: 10.1002/Tox. [31]. 20093
- Chronopoulos, J., Haidoutic, C., Chronopoulou- Sereli A., Massas I. (1997). Variation in plant and soil lead and cadmium content in [32]. urban parks in Athens Greece Sci Total Environ ,196 (1) 91-98 doi 10.1016/500489697(96) 05415-0.
- [33]. Concawe (1972). Methods for the analysis of oil in water and soil, Report No. 9-79. Stitching, Concawe.
- Coutate, T.P. (1992). Food, the chemistry of its components 2<sup>nd</sup> Ed. Cambridge: Royal Society of Chemistry 1992.p. 265. [34].
- [35]. Cowling, E.B. (1982). A status report on acid precipitation and its biological consequences as of April 1981 in F.M D'Itri (Ed.) Acid precipitation effects on ecological systems, (pp.3). Ann Arbor, Mich.: Ann Arbor science
- [36]. Dabeca, R.W., Mckenzie, A.D. Lacroix, G.M.A. (1987). Dietary intakes of lead cadmium arsenic and fluoride by Canadian adults 24hours duplicate diet study food Addit contain, 4:89-102.
- [37]. Damawa, M., Wada S.I. (1999). Kinetics of speciation of copper, lead, and zinc loaded to soils that differ in cation exchanger composition at low moisture content. Commun soil sci plant Anal, 30 (30): 2363-2375.
- Day, P.R. (1965). Particle fractionation and particle size analysis. In: Methods of soil analysis, Part 1. C.A. Black et al. (eds.) American [38]. Society of Agronomy Inc., Madison, Wisconsin, USA, pp. 545-567.
- [39]. DEFRA (Department Of Environment Food and Rural Affairs) (1999). Total Diet Study Aluminum Arsenic Cadmium, Chromium Copper Lead Mercury Nickel Selemium Tin And Zinc London The Stationery Office.
- [40]. DEFRA (Department Of Environment, Food and Rural Affair) and Environment Agency (2002a). Contaminated Land Exposure Assessment Model (CLEA): Technical basis and Algorithms, Bristol, UK.
- [41]. DEFRA (Department of Environment, food and Rural affairs) and Environment Agency (2002b). Assessment of Risks to Human health from land contamination: An overview of the Development of soil Guideline Values and Related Research, CLR7.Bristol, UK.
- [42]. DETR (Department of Environmental Transport And The Region) (2000). Contaminated land: Implementation of part IIA of the Environmental Protection Act 1990. London. The stationary office.
- [43]. Dick, G.L., Hughes J.T., Mitchell, J.W.and David, F. (1998). Survey of trace elements and pesticides in New Zealand J sci, 1978; 21:57-69.
- [44]. Dudka, S., Miller W.P. (1999). Permissible concentrations of Arsenic and lead in soils based on risk assessment. Water Air soil poll 1999. 113 (1/4) 127132. Doi 10.1023/A 1005028905396.
- [45]. Ellen, G., Loon, J.W., Tolsma, K. (1990). Heavy metals in vegetables grown in the Netherlands and in domestic and imported fruits. Z. Lebensm Un ters forsch 1990; 190((1) 34-39 doi 10:1007/BF01188261.
- [46]. Ellis, R., Jr. and Adams, R.S. (1961). Contamination of soils by petroluem hydrocarbons advan. Agron, 16:197-216.
- [47]. EPA (2003). Users Guide For Evaluating Subsurface Vapour Intrusion Into Building Draft. Federal Register June. 19.
- [48]. Fergusson J.E. (1990). The Heavy Elements: Chemistry, Environmental Impact and Health Effects Oxford Pergamin Press: 1990.pp.382-399.
- [49]. Flam, A.A. (1978). Milt. Geb. Leben Smitelunters Hys, pp: 65-55.
- [50]. Fox, B.A. Food Science. London: Holder and Stoughton 1982.
- Fubara, E.P. and Christain, M. (2006). Bioaccumulation of heavy metals in periwinkle and oyster from Okpoka [51]. River, Int.J.Sci.Tech., No.5:51-54.
- [52]. Gyorffy, E.J., Chan, H. (1992). Copper Deficiency and mycrocytic anemia resulting from prolonged ingestion of over the counter zinc Am J Gastroenterol, 87 1054-1055(Pub med).
- [53]. Haghiri, F. (1974). Plant uptake of Cd as influenced by cation exchange capacity, organic matter, Zn and soil temperature, J. Environ.Qual., 3: 180182.
- [54]. Haliham, T., Paxton, S. Graham, J., Fenstemaker, T. and Riley, M. (2005). Post- remediation Evaluation of a LNAPL Site Using Electrical Resistivity Imaging J. Environmental Monitoring 7, pp 28m -287.
- [55]. Hart, A.D., Oboh, C.A., Barimalao, I.S., Sokari T.G. (2005). Concentration of trace metals (lead, iron, copper and zinc) in crops harvested in some oil prospecting locations in Rivers State Nigeria Afr. J. Food Nutri. Sci., 5(2) 1-21.

- [56]. Hawlay, J.K.(1985). Assessment of health risk from exposure to contaminated soil. Risk Anal, 5 (4) 289-302 doi 10. 1111/j. 1539-6924.1985. tboo185.x.
- [57]. Honma, Y. and Hirata, H. (1978). A noticeable increase in Cd absorption by Zn deficient rice Plants, soil Sci. plant Nutr. 24: 295-297.
- [58]. Hough, R.L., Breward, N., Young, S.D., Crout, N.M., Tye, A.M., Moir, A.M., Thornton, I. (2004) Assessing potential risk of heavy metal exposure from consumption of home produced vegetable by urban population Environ. Health Perspect, 212(2) 215-221.
- [59]. ICRCL (Inter-Departmental Committee on the Redevelopment of Contaminated Land) (1987). Guidance on the Assessment and Redevelopment of Contaminated Land. 2<sup>nd</sup> Ed. London. The Stationery Office.
- [60]. Idodo-Umeh, G., & Ogbeibu, A.E. (2010). 'Bioaccumulation of the heavly metals in cassava tuber and plantain fruits grown in soils impacted with Petroleunm and non-petroleum activities''. Research Journal of Environmenatal sciences, 4(1), 33-41. Doi. 10.3923/rjes. 2010.33.41 URL: http://scialert.net/abstract/?doi=rjes.2010.33.41.
- [61]. Ihekeronye, A.I. and P.O. Ngoddy, (1985). Integral food science and technology for tropics. 2<sup>nd</sup> Edn. Macmillan Education Ltd. Oxford and London, pp: 293.
- [62]. Institute of Pollution Studies, Rivers State University of Science and Technology (IPS, RSUT), (1986). Oshika oil spill environmental Impact Assessment, 1986.
- [63]. Isalam, M.S, M.O. Isalam, M.N Alam, M.K Ali and M.A. Rahman, (2007). Effect of plant growth regulator on growth; and yield components of onion. Asian J. plant Sci., 6:849-853.
- [64]. Jackson, M.L. (1964). Chemical Composition of Soils, P.71-141. In F.E. Bear (ed.)
- [65]. chemistry of the soil, 2<sup>nd</sup> edition. Reinhold Publ. crop, New York, NY.
- [66]. Kakulu, S.E. (1985). Heavy metals in Niger Delta impact of the petroleum industrial on the base line level PhD. Thesis, Department Of Chemistry, University Of Ibadan, Nigeria.
- [67]. Konz, J., Lisi, K., Friebele, E. (1989). Exposure Factors Handbook Washington Dc US Environmental Protection Agency Office of Health and Environmental Assessment, 1989 EPA/600/8-89/043.
- [68]. Kuo, S., Heilman, P.E. and Baker, S. (1983). Distribution and forms of copper, zinc, cadmium, iron and manganese in soils near a copper smelter. Soil Sci, 135: 101-109.
- [69]. Lacatusu R.,Rauta, C., Carstea, S. and Ghelase, I. (1996). Soil plant-man relationships in heavy metal polluted areas in Romania. Applied Geochem, 11 (1-2): 105-107. Doi: 10.1016/0883-2927 (95) 00101-8.
- [70]. Ladousse, A. Tramier, B., (1991). Results of 12 years research in spilled oil bioremediation, inipol EAP22, Proceeding 1991 Oil Spill Conference, American Petroleum Institute, Washington, D.C.
- [71]. Landon, J.R. (1991). Booker tropical manual. A handbook for soil survey and Agricultural land evaluation in the tropic and subtropics: Longman Inc., New York.
- [72]. Long, X. X., Yang, X.E., Ni, W.Z., Ye, Z.Q., He, Z.L., Calvert, D.V., Stoffella J.P. (2003). Assessing zinc thresholds for phytotoxicity and potential dietery toxicity in selected vegetable crops. Commun soil Sci. Plant Anal. 2003; 34 (9 & 110) : 1421-1434. Doi: 10.1081/CSS-120020454.
- [73]. Ma, Q.Y., Traina, S.J., Logan, T.J., Ryan, J.A., (1994). Effect of aqueous AI, Cd, Cu,Fe (II), Ni, and Zn on Pb immobilization by hydroxyapatite Environ. Sci. Technology- 28, 1219-1228.
- [74]. Mckone, T.E. (1994). Uncertainty and Variability in Human Exposures To Soil
- [75]. Contaminants Through Home Grown Food A Monte Carlo Assessment Risk Anal. 1994; 14 (4) 449-436.Doi 10.1111/J. 1539-6924.1994. tboo 263 .x.
- [76]. Miner, G.S., Gutierrez, R., King, L.D.(1997). Soil factors affecting plant. Concentration of cadinum, copper and zinc on sludgeamended soils. J. Environ Qual. 1997; 26 (4): 989-994.
- [77]. Mitchell, B. (1989). Geography and Resource Analysis, Longman Scientific and Technical.
- [78]. Monperrus, M., Point, D., Grail J., Chauvand, L., Amouroux, D., Bareille, G. and Donald O. (2005). Determination of Metals and Organic Metal Tropical Bioaccumulation in the Benthic Macrofauna of the Adour Estuary Coastal Zone (SW France, Bay Of Biscare). Environmental Monitoring, 7.pp. 693-710.
- [79]. Msaky, J.J, Calvert R. (1990). Adsorption behavior of copper and Zinc in soils: Influence of pH on adsorption characteristics. Soil Sci. 1990, 150 (2) 513-522 doi: 10.1097/00010694-199008000-00004.
- [80]. Naidu, A., Kelly, J. (2006). Trace Metals And Hydrocarbon In Sediments Of The Bean fort Legion, Northeast Arctic Alaska, Exposed To Long-Term Natural Oil Seepage, Recent Anthropogenic Activities And Pristine Condition Final Report OCS Study MMS 2005-041 University Of Alaska Coastal Marine Institute University Of Alaska Fairbanks pp. 1-30.
- [81]. Newburg, T.K. (1997). Possible Accumulation And Heavy Metals Around Offshore Oil Production Facilities In Beanfort Sea Arctic, 32(1) pp. 42-45.
- [82]. Ni, W.Z., Long, X.Y., Yangs, X.E. (2002). Studies on the criteria of cadmium pollution in growth media of vegetable crops based on the hygienic limit of cadmium in food. J. Plant Nutr. 2002; 25(5): 957-968. Doi: 10.1081/PLN120003931.
- [83]. NNPC, (1995) Environmental pollution. Their Effects on soil. National Daily. November 20, pp.10-11.
- [84]. Nriagu, J.O. (1989). A global assessment of natural sources of atmospheric trace metals. Nature 1989; 338 (6210): 47 49. doi: 10.1038/338047ao.
- [85]. Nurmberg, H.W. (1984). Studies On The Deposition Of Acid And Of Ecotoxic Heavy Metals With Precipitates From The Atmosphere 1984, Volume 317, Issue 3-4,pp 314-323.
- [86]. Ogaji, S.O.T, Ayotamuno, M.J, Kogbara, R.B, Probert, S.D.(2005).
- [87]. Bioremediation of crude oil polluted Agricultural soil at Port Harcourt, Nigeria. School of Engineering canfield University Bedfordshire, UK.
- [88]. Ogbonna, D.N., M. Igbenijie and Isirimah, N.O. (2006). Studies on the inorganic chemical and microbial contaminants of health importance in ground water resources in Port Harcourt J. Applied Sci., 6:2257-2262.
- [89]. Ogbonna, D.N., Sokari, T.N. and Amaku, G.E. (2008) Antibiogram of bacterial flora of tilapia zilli from creeks around Port Harcourt, Nigeria J. Environ. Sci. Technology, 1:27-33.
- [90]. Ogbonna, J.A. and Okezie, N. (2011). Heavy metals levels and macronutrients contents of roadside soil and vegetation in Umuahia Nigeria Terrest. Aquat. Environ., Toxicol, 5: 35-39.
- [91]. Oghenejoboh, K.M. (2005). The impact of acid rain deposition resulting from natural gas flaring on the socio-economic life of the people of Niger Delta. Journal of industrial pollution and control, 21 (1) pp. 83-90.
- [92]. Ogheneoboh K.M (2005). The impact of acid rain deposition resulting from natural gas flaring on the socio-economic life of the people of Afiesere community in Nigeria's Niger Delta J. Ind pollution control, 21(1):83-90.
- [93]. Ogundipe, A. (2006). Environmental Release Mechanisms Of Tungsten and Alloying Elements From Tungsten Heavy Alloys, PhD Dissertation, Department of Civil, Environmental and Ocean Engineering, Steven Institute Of Technology Hoboken, N.J.

- [94]. Ogwejifor, G.C. (2000). Counting the cost of gas flaring and venting for enhanced gas resources management in Nigeria. A paper delivered in a government forum on environment graduation in Nigeria, Abuja.
- [95]. Okeke, G.O. and Ewelukwa, G.O. (1999). Handbook of Practical Agriculture Wins Publishers, Ltd. Ibadan.pp. 16-25.
- [96]. Omgbu, J.A. (1992). The distribution of Fe, Hg, Zn Cd, Cu and Pb in soil of Forcados terminal and its environs M.Sc.Theses, Department of Chemistry, University of Port-Harcourt, Nigeria.
- [97]. Omgbu, J.A. and Kokogho, M.A. (1993). Determination of Zn, Pb, Cu, and Hg in soils of Ekpan, Nigeria. Journal: Environment International- ENVIRON. INT., Vol. 19. No.6. pp. 611-613, 1993.
- [98]. Onosode, G.0. (2003). Environmental Issues and Challenges of the Niger Delta; Perspectives from the Niger Delta. Environmental Survey Process, Yaba: the CIBN Press Limited.
- [99]. Onyedika, G.O. and Nwosu, G.U. (2008). Lead, zinc and cadmium in Root crops from Mineralized Galena-Sphalerite Mining Areas and Environment Department of Chemistry, Mineral Processing Unit, Federal University of Technology. Pakistan Journal of Nutrition, 7(3): 418-420, 2008.
- [100]. Osu, C.J. and Odoewelam, S.A (2007). Heavy Metals (Pd, Cd, As, Ag) Contamination of Edible Grain grown and Marketed in Nigeria, Res. J. Appl. Sci., 2: 192-195.
- [101]. Otton, J.K., Zielinsh, R.A., Smith, B.D., Aboboh M.M. and Keeland, B.D., (2005). Environment Impacts of Oil Production on Soil Bedrock and Vegetation at the U.S Geological Survey Osage Skiatook Petroleum Environmental Research Site A, Osage Country, Oklahoma. Environmental Geosciences, V. 12 No.2 pp. 73 -86.
- [102]. Oyekunle, L.O. (1999). Effect of Gas Flaring In Niger Delta NSCHE Proceedings Port- Harcourt. 1999, p.13.
- [103]. Plummer, C.C., Mcgeary, D. and Carlson, D.H. (2005). Physical Geology. 10th ed. McGraw- Hill companies, Inc. NY. pp.5-497.
- [104]. Purves, D. (1985). Trace elements contamination of the environment. Elsevier. Amsterdam /oxford/New York/Tokyo.
- [105]. Rienwerts, J.S., Thornton, I., Farago, M.E. and Ashmore, M.R. (1998). Factors influencing metal Bioavailability in soils chemical speciation and Bioavailability, 10 (2), pp. 61-75.
- [106]. Ruby, M.V. Schoof, R., Brattin, W., Goldade, M., Post, G., Harnois, M., Mosby, D.E., Casteel, S.W., Berti, W., Carpenter, M., et al. (1999). Advances in evaluating the oral bioavailability of in organics in soil for use in human risk assessment. Environ Sci. Technol. 1999; 33 (21)3697-3705 doi: 10.1021/es990479z.
- [107]. Salbu, B., Rossland, B.O. and Oughton, D.H. (2005). Multiple stressor-A Challenge for the future. Environmental Monitoring, 7(6), p.539.
- [108]. Salgueiro, M.J., Zubillaga, M., Lysionek, A., Sarabia, M.I., Caro, R., Paoli, T.D.,
- [109]. Hager, A., Weill, R., Boccio, J. (2000). zinc as an essential micronutrient: A review. Nutr. Res. 2000; 20 (5) : 737-755. Doi:10.1016/S02715317(00) 00163-9.
- [110]. Sanchez- Camazano, M., Sanchez- Martin, M.J., Lorenzo L.F. (1994). Lead and cadmium in soils and vegetables from urban gardens of Salamanca (Spain) Sci. Total Environ. 1994; 146/147:163-168 doi: 10.1016/0048-9697 (94) 90233-x.
- [111]. Scott, W.C. and Dean, J.R. (2005). An Assessment of the Bioavailability of Persistent Organic Pollutant from Contaminant Soil. J. Environmental Monitoring, 7, pp. 710-715.
- [112]. Sharma, B.K. (2006). Environmental Chemistry. 10th ed. Goel publishing house Mecrut.
- [113]. Sharma, H.R; J.R; Delvin, T.J, 1980. Apparent digestibility of tower and candle rapeseed meals by Holstein bull calves. Can.J. Anim. Sci., 60: 915-916.
- [114]. Shuman, L.M. (1991). Micronutrient in Agriculture. 2<sup>nd</sup> Ed. Madisom WI: Soil Science society of America; 1991. Chemical forms of micronutrients in soils, pp. 113-114. SSSA Book series.
- [115]. Singer, M.J. and Munns, D.N (1999). Soils: an introduction. 4th Edn. Prentice Hall Upper Saddle River, NJ ,527p.
- [116]. Song, J. (2002). Assessment of phytoavailability of soil metals and phytoremediation of soils contaminated with copper. China: graduate school of Chinese Academy of Sciences; 2002. PhD Thesis (in Chinese).
- [117]. Sterrett, S.B., Chaney, R.L. Gifford, C.H., Meilke, H.W.(1996). Influence of fertilizer and sewage sludge composition yields of heavy metal accumulation by lettuce grown in urban soils. Environ Geochem Health, 18 (4) 135-142. doi: 10.1007/BFO 1771236.
- [118]. Toogood, I.A. and McGill, W.B. (1977). The Reclamation of Agricultural Soils after Oil Spills Parts Extension, Alberta Inst. Pedol No M-77-11. 45p.
- [119]. U.S EPA. (2003). Toxicological review of hydrogen sulfide in support of summary information on Integrated Risk Information System (IRIS).
- [120]. Unamba- oparah, I. (1982). Comparison of the carbon and nitrogen contents and their relationships to other soil properties in some important soils of Southeastern Nigeria. Beitrage trop. landwritsch. Veterinarmed, 20, H.2, 167-176 (10 pages).
- [121]. Van Lune P. (1987). Cadmium and lead in Soils and crops from allotment gardens in the Netherlands. Neth .J. Agric Sci., 35:207-210.
- [122]. Vousta, D., A. Grimanins and Sammara, C. (1996). Trace elements in vegetable grown in an industrial areas in relation to soil and air particulate matter, Environ. Pollut., 94: 325-335.
- [123]. Walkey, A. and Black, I.A. (1934). Determination of organic carbon in soil. Soil Science, 37: 29-238.
- [124]. Wierzbicka, M. (1995). How Lead Loses Its Toxicity to Plants. Acta Soc. Bot. Pol., 64 81-90.
- [125]. Wong, J.W.C. (1996). Heavy Metal Contents in Vegetables and Market Garden Soils in Hong Kong. Environ Technol., 17(4): 407 -414.
- [126]. Xiong, Z.T., Wang, H. (2005). Copper Toxicity and Bioaccumulation in Chinese. Cabbage (Brassica Pekinensis Rupr.) Environ Toxicol., 20(2): 188-194. doi:10.1002/tox. 20094.
- [127]. Yang, X.E., Long, X.X., Ni. W.Z., Ye, Z.Q., He, Z.L., Stoffella, P.J., Calvert, D.V. (2002). Assessing copper threshold for phytotoxicity and potential dietary toxicity in selected vegetables crops. J. Environ Sci. Health, B37 (6): 625635.
- [128]. Yang, Z.Y., Zhang, F.S. (1993). The lead of soil plant systems. Progress in soil Science, 21(5): 1-10. (in Chinese).
- [129]. Yeast, P.A and Brewers, J.M. (1983). Potential Anthropogenic Influences on trace metal distribution in the North Atlantic, Aquat. Sci., 40: 245-249.
- [130]. Zhang, K.S., Zhou, Q.X.(2005). Toxic effects of Al-based Coagulants on Brassica chinensis and Raphanus sativus growing in acid and neutral conditions.
- [131]. Environ Toxicol., 20 (2); 179-187. doi: 10.1002/tox.20093.
- [132]. Zhuang, P., B. Zou, B., Li, N.Y and Li, Z.A. (2009). Heavy metals contamination in soil and food crops around Dabaoshan mine in Guangdong, China implication for human health environment Geochem Health, 31: 707715.
- [133]. Zurera- Cosano, G., Moreno- Rojas, R., Salmeron- Egea, J., Pozo Lora, R. (1989).
- [134]. Heavy Metal Uptake From Greenhouse Border Soils For Edible Vegetables. J. Sci Food Agric, 49 (3): 307-314 Doi 10.1002/J S Fa.2740490307.